## **FMIvT Diversified Large Cap Equity Portfolio**

For the Periods Ending December 31, 2018

#### **Portfolio Description**

- Strategy Large Cap US Equity
- Manager Janus/INTECH, Hotchkis & Wiley, & Atlanta Capital
- Vehicle Non-Mutual Commingled
- Benchmark Russell 1000
- Performance Inception Date October 2017
- Fees Manager Fee 49 bps; Admin Fee 14.5 bps
- **Total Expenses** Approximately 65 bps

#### **Portfolio Information**

- Minimum initial investment \$50,000
- Minimum subsequent investments \$5,000
- Minimum redemption \$5,000
- The Portfolio is open once a month, on the first business day following the Portfolio Valuation date, to accept Member contributions or redemptions.
- The Portfolio is valued on the last business day of the month.
- The Administrator must have advance written notification of Member contributions or redemptions.

#### **Portfolio Objectives and Constraints**

- Invests in large cap US stocks that are diversified by industry and sector.
- Outperform the Russell 1000 over a complete market cycle (usually 3 to 5 years).
- Rank above median in a relevant peer group universe.
- Stock values fluctuate in response to the activities of individual companies, the general market and economic conditions. Shares of the Portfolio are neither insured nor guaranteed by any US Government agency, including the FDIC.

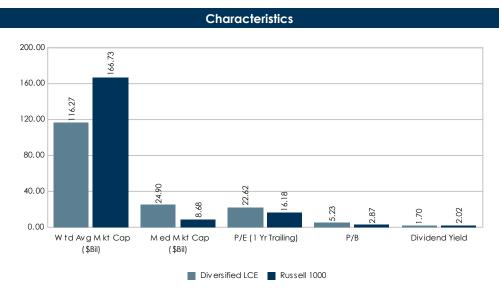
### Dollar Growth Summary (\$000s)

	FYTD	1 Year
Beginning Market Value	276,269	290,165
Net Additions	16,248	-24,189
Return on Investment	-41,442	-14,901
Ending Market Value	251,075	251,075

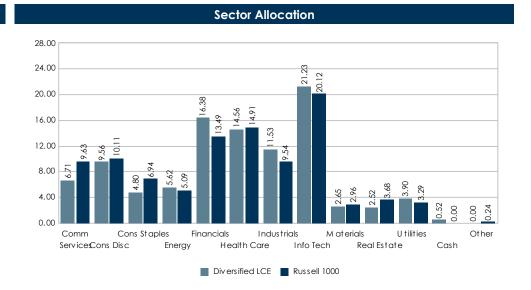
# FMIvT Diversified Large Cap Equity Portfolio

For the Periods Ending December 31, 2018

Manager Allocation			
Name	Market Value (\$000s)	Allocation (%)	
Total Diversified LCE	251,075	100.00	
Intech US Broad Enhanced Plus Fund	148,757	59.25	
Atlanta Capital High Quality Growth	55,530	22.12	
Hotchkis & Wiley Diversified Value	46,787	18.63	

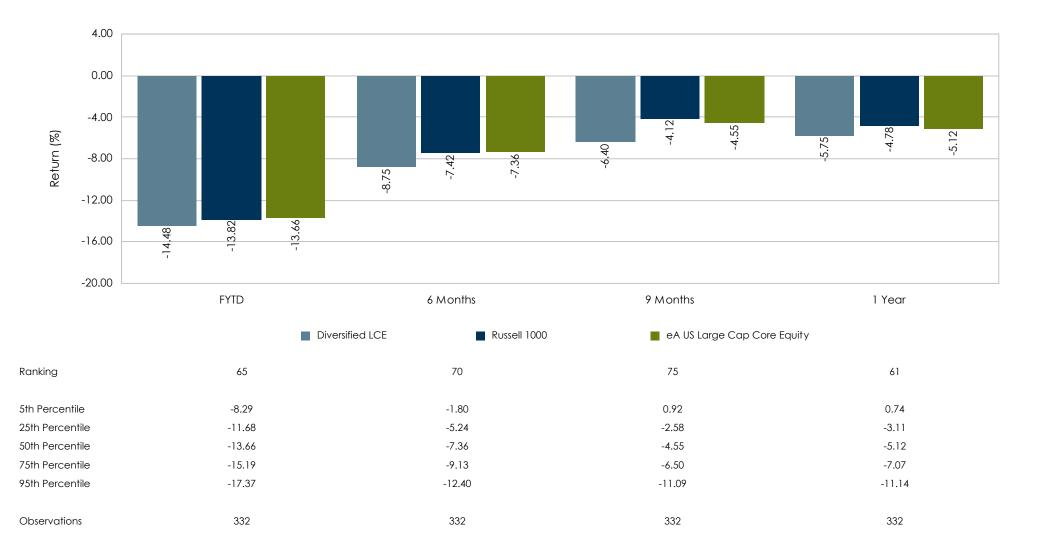


Dollar Growth Summary (\$000s)			
	FYTD	1 Year	
Beginning Market Value	276,269	290,165	
Net Additions	16,248	-24,189	
Return on Investment	-41,442	-14,901	
Ending Market Value	251,075	251,075	



## FMIvT Diversified Large Cap Equity Portfolio

For the Periods Ending December 31, 2018



The rankings represent the portfolio's returns versus a peer universe. The rankings are on a scale of 1 to 100 with 1 being the best.