For the Periods Ending March 31, 2021

Portfolio Description

- Strategy Core Plus Fixed Income
- Manager Franklin Resources, Inc & Amundi Pioneer Institutional Investment
- Vehicle Non-Mutual Commingled
- Benchmark Barclays Multiverse
- Performance Inception Date April 2014
- Fees Manager Fee 69 bps; Admin Fee 14.5 bps
- **Total Expenses** Approximately 87 bps

Portfolio Information

- Minimum initial investment \$50,000
- Minimum subsequent investments \$5,000
- Minimum redemption \$5,000
- The Portfolio is open once a month, on the first business day following a
 Portfolio Valuation date, to accept Member contributions or redemptions.
- The Portfolio is valued on the last business day of the month.
- The Administrator must have advance written notification of Member contributions or redemptions.

Portfolio Objectives and Constraints

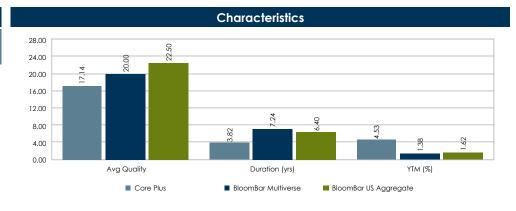
- Invests in a broad spectrum of fixed and floating rate debt securities that are diversified by credit quality, geography and duration.
- Outperform the BloomBar Multiverse over a complete market cycle (usually 3 to 5 years).
- Rank above median in a relevant peer group universe.
- The Portfolio is subject to interest rate, credit and liquidity risk, which may cause a loss of prinicpal. Neither the Fund nor its yield is guaranteed by the US Government.

Dollar Growth Summary (\$000s)

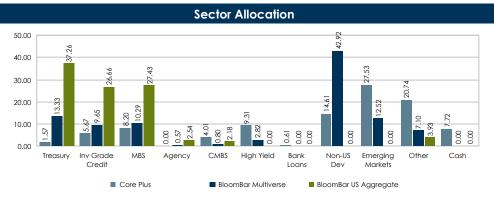
	FYTD	1 Year
Beginning Market Value	131,153	121,694
Net Additions	12,260	12,198
Return on Investment	1,686	11,207
Ending Market Value	145,099	145,099

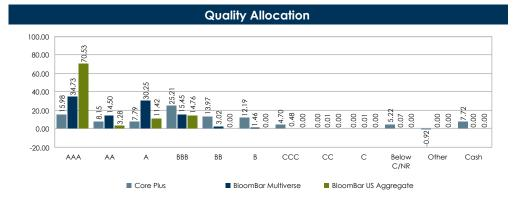
For the Periods Ending March 31, 2021

Manager Allocation			
Name	Market Value (\$000s)	Allocation (%)	
Total Core Plus	145,099	100.00	
Amundi MSFI Fund	83,215	57.35	
Franklin Templeton GMSP Fund	61,884	42.65	



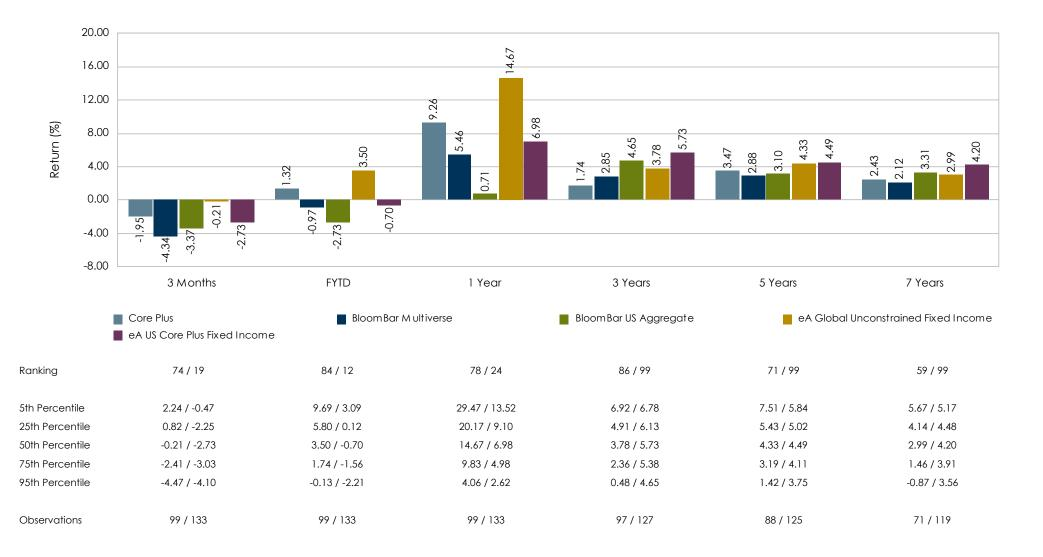
Dollar Growth Summary (\$000s)			
	FYTD	1 Year	
Beginning Market Value	131,153	121,694	
Net Additions	12,260	12,198	
Return on Investment	1,686	11,207	
Ending Market Value	145,099	145,099	





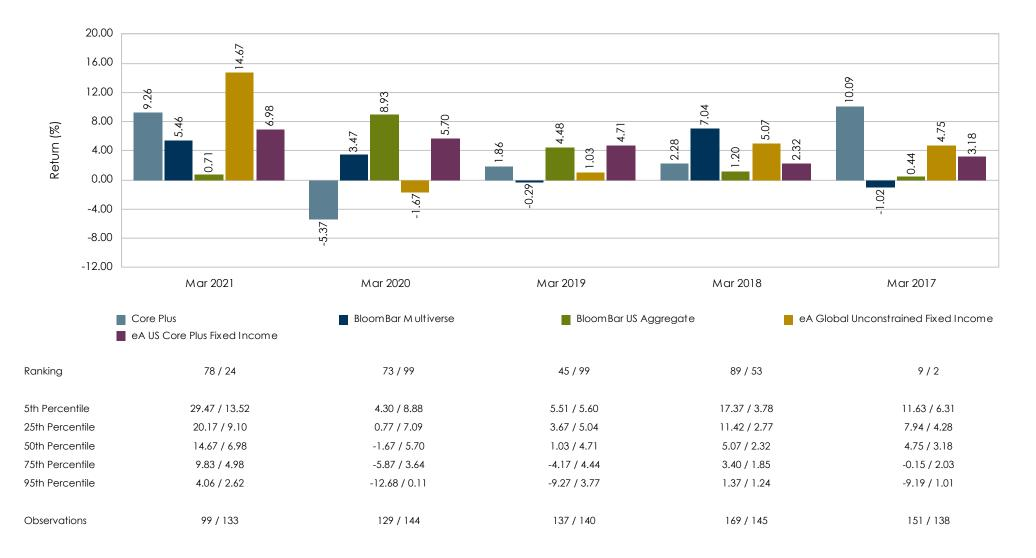
The Other sector consists of ABS, CMO, Convertibles, Municipals, Private Placements/144As and TIPS.

For the Periods Ending March 31, 2021



The rankings represent the portfolio's returns versus a peer universe. The rankings are on a scale of 1 to 100 with 1 being the best.

For the One Year Periods Ending March



The rankings represent the portfolio's returns versus a peer universe. The rankings are on a scale of 1 to 100 with 1 being the best.