•

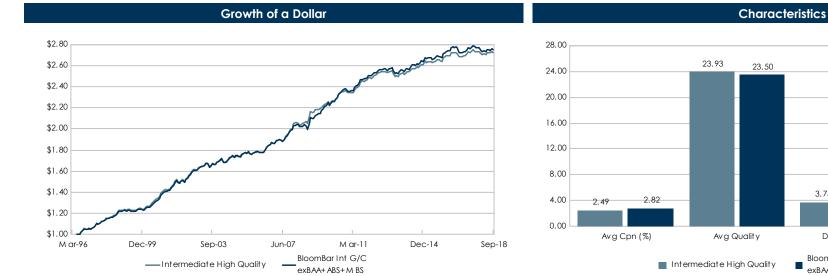
# FMIvT Intermediate High Quality Bond Fund

For the Periods Ending September 30, 2018

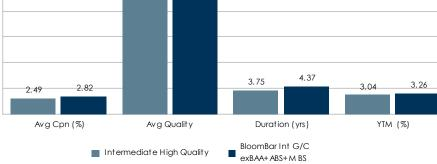
Portfolio Description	Portfolio Information		
Strategy Intermediate Fixed Income Portfolio	Minimum initial investment \$50,000		
Manager Atlanta Capital Management Company	Minimum subsequent investments \$5,000		
Vehicle Separately Managed Account	Minimum redemption \$5,000		
Benchmark Barclays Int G/C exBAA + ABS + MBS	The Portfolio is open once a month, on the first business day following the		
Performance Inception Date July 1996	Portfolio Valuation date, to accept Member contributions or redemptions.		
Fees Manager Fees - 10 bps; Admin Fees - 10.5 bps	The Portfolio is valued on the last business day of the month.		
Total Expenses Approximately 22 bps	<ul> <li>The Administrator must have advance written notification of Member contributions or redemptions.</li> </ul>		

Portfolio Objectives and Constraints	Dollar Growth Summary (\$000s)		
<ul> <li>Invests in Government and high quality securities while maintaining an average maturity of approximately five years.</li> </ul>	Beginning Market Value	3 Months 213,465	FYTD 284,781
<ul> <li>Outperform the BloomBar Int G/C exBAA+ABS+MBS over a complete market cycle (usually 3 to 5 years).</li> </ul>	Net Additions Return on Investment	-10,908 283	-80,686
<ul> <li>Rank above median in a relevant peer group universe.</li> </ul>	Income	1,396	6,087
The Portfolio is subject to interest rate, credit and liquidity risk, which may	Gain/Loss	-1,113	-7,342
cause a loss of principal. Neither the Fund nor its yield is guaranteed by the US Government.	Ending Market Value	202,840	202,840

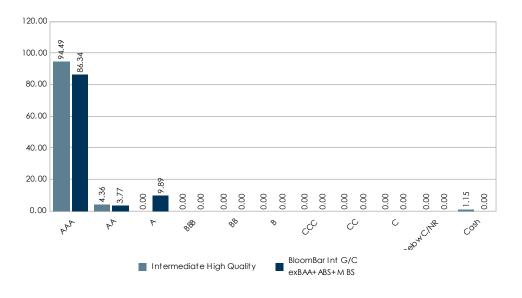
## FMIvT Intermediate High Quality Bond Fund



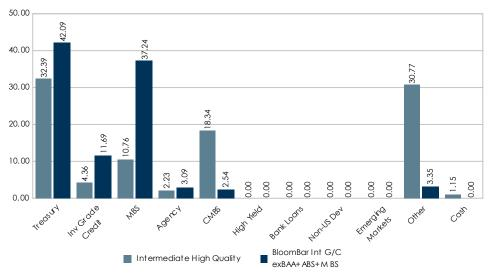
For the Periods Ending September 30, 2018



#### **Quality Allocation**



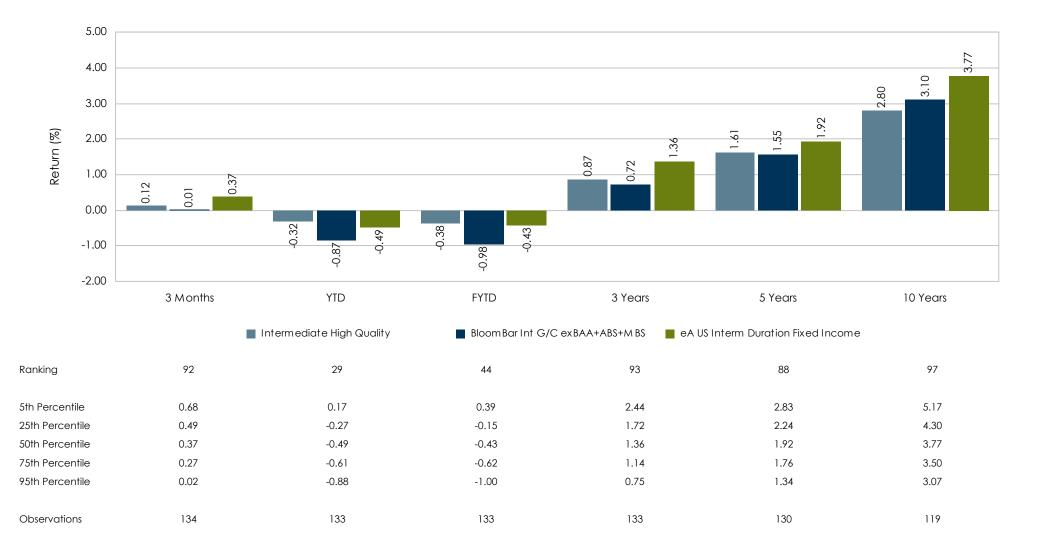
**Sector Allocation** 



The Other sector consists of ABS, CMO, Convertibles, Municipals, Private Placements/144As and TIPS.

### FMIvT Intermediate High Quality Bond Fund

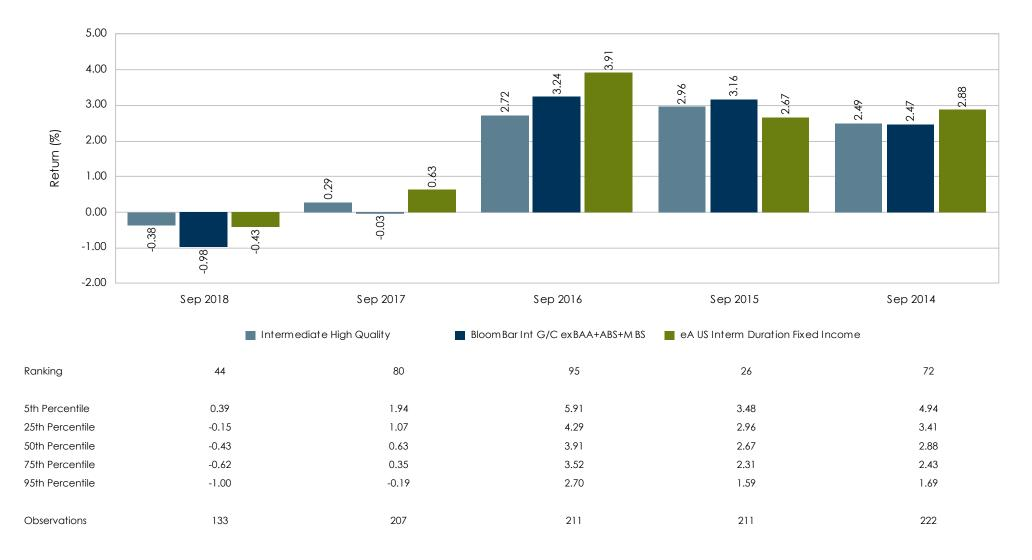
For the Periods Ending September 30, 2018



The rankings represent the portfolio's returns versus a peer universe. The rankings are on a scale of 1 to 100 with 1 being the best.

# FMIvT Intermediate High Quality Bond Fund

For the One Year Periods Ending September



The rankings represent the portfolio's returns versus a peer universe. The rankings are on a scale of 1 to 100 with 1 being the best.